

4D Global Infrastructure Fund (Unhedged)

Performance report | 31 July 2022

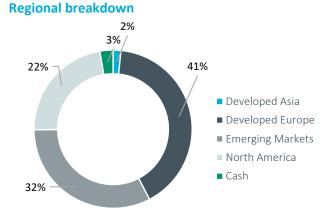
Overview

4D Infrastructure is a boutique asset manager investing in listed infrastructure companies across all four corners of the globe. Our investment objective is to identify quality infrastructure companies, trading at or below fair value with sustainable, growing earnings combined with sustainable, growing dividends. The 4D Global Infrastructure Fund (Unhedged) aims to outperform the OECD G7 Inflation Index + 5.5% p.a. over the medium to long term (before fees).

Net client returns (after fees and expenses)

	1 mth	3 mths	6 mths	1 year	2 years p.a.	3 years p.a.	5 years p.a.	Since inception ² p.a.
Fund	2.27%	-1.45%	0.32%	2.29%	8.98%	3.38%	7.79%	9.07%
Benchmark ¹	1.09%	4.19%	7.01%	12.99%	10.75%	9.10%	8.43%	8.18%
Value added	+1.18%	-5.64%	-6.69%	-10.70%	-1.77%	-5.72%	-0.64%	+0.89%

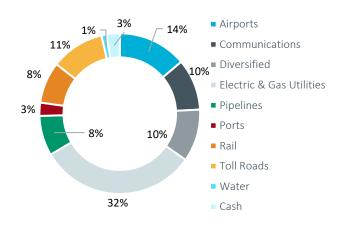
Value added' calculation does not use rounded performance figures. Past performance is not indicative of future performance.



Top 10 positions

Stock	End weight %
Cellnex	6.72
Iberdrola	5.28
Shenzhen International	4.18
Getlink	4.10
Jasa Marga	3.89
Sempra Energy	3.76
Williams Co	3.75
Ferrovial	3.55
AENA	3.40
Enel	3.26
Total	41.88

Sector breakdown





Portfolio performance review

The 4D Global Infrastructure Fund (Unhedged) was up a net 2.27% (AUD) in July 2022, out-performing the benchmark's return of 1.09% (by 1.18%) but under-performing the FTSE 50/50 Infrastructure Index which was up 3.20% (AUD). Currency detracted 240bps from performance in July.

The strongest performer for July was European tower operator Cellnex up 17.7%. The stock had been under pressure for many months on concerns that it would overpay for the DT tower portfolio. The company exited the process reassuring investors of their strong capital discipline – the stock rallied as a result.

The weakest performer in July was Chinese gas distributor China Resources Gas down 9.8%. The stock has been strong over the last few months, despite China's ongoing COVID zero policy, and expect we saw some profit taking in July.

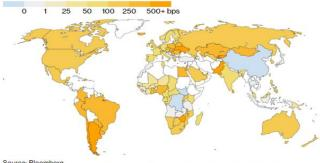
The market remains incredibly volatile on inflation/interest rate/growth concerns as central banks around the world raise rates in an effort to bring inflation back to target levels. The current volatility ignores the fact that listed infrastructure as an asset class can fundamentally do well in an inflationary environment, with explicit or implicit hedges and long-term predictable earnings profiles underpinned by contract or regulation. We believe it is a sensible portfolio allocation at the current stage of the economic cycle and we believe the current weakness is a buying opportunity for the asset class.

Month in review

July saw ongoing inflation and macro growth concerns. The IMF cut its global growth outlook for this year and next, warning that the world economy may soon be on the cusp of an outright recession. Global economic expansion will likely slow to 3.2% this year, less than the 3.6% forecast by the fund in April. The series of interest rate increases that central banks have unleashed to contain inflation *'is expected to bite'* in 2023 the IMF said. Despite slowing activity, global inflation has been revised up by the IMF, in part due to rising food and energy prices. Inflation this year is anticipated to reach 6.6% in advanced economies and 9.5% in emerging market and developing economies.

The US economy shrank for a second straight quarter with high inflation undercutting consumer spending and Federal Reserve interest-rate hikes putting the brakes on businesses and housing. US GDP fell at a 0.9% annualized rate after a 1.6% decline in the first 3 months of the year. But this may not signal a recession according to the US National Bureau of Economic Research which rejects the notion that two quarterly contractions in GDP is conclusive of a recession. In addition, a strong government report for July has pegged the US jobless rate at 3.5% reports Bloomberg. The last time unemployment was this low the Apollo moon landings were still in full swing. Employers added more than double the number of jobs forecast, illustrating rock-solid labor demand. Wage growth accelerated, too, which will likely prod the Federal Reserve to keep going with aggressive rate hikes. President Joe Biden commented that: 'More people are working than at any point in American history' he said.

The US Federal Reserve raised interest rates by 0.75% in July. Chair Jerome Powell said a similar move was possible again, rejecting speculation that the US economy is in recession. The ECB raised its key interest rate by 0.5%, the first increase in 11 years and the biggest since 2000 as it confronts surging inflation even as recession risks mount. This rate move aligns the ECB with a global push to tighten, ending an 8-year experiment with subzero borrowing costs. **ECB Joins Global Rate-Hike Club With Half-Point Increase** Change in interest rates since the start of 2022



Source: Bloomberg Note: Mapped data show change in interest rates in basis points for distinct central banks since the start of the year.

However, signs of global inflation peaking may also be emerging. Shipping costs, which had surged amid virusfuelled bottlenecks and a shortage of containers, are slowly coming down to pre-pandemic levels. The *Drewry Hong Kong-Los Angeles benchmark* for 40-foot container rates dropped 5.7% in the week ended July 20 and was down 21% from the same period last year. Port congestion in Southern California lessened, and rates should continue to moderate according to Bloomberg Intelligence.

CONTAINER COSTS CONTAINED



Finally, the US\$ is currently trading at close to its highest level in around two decades, with the currency close to parity with the euro and the trade-weighted US\$ index up over 10% so far this year. Aggressive monetary tightening by the US Fed has been an important factor behind the appreciation. Safe-haven demand-due to the Russia-Ukraine war, China's Covid lockdowns and fears of a global slowdown—have also boosted the dollar. Multi-year high energy prices have played a further role, given the US' position as a net energy exporter. The strong dollar is likely to be welcomed in the US, as it will aid the Fed in fighting inflation. However, for other countries the opposite is true. Given that the US is an important trading partner to many countries-and more importantly that international commodities are priced in US\$-the stronger dollar leads to higher imported inflation in the rest of the world. This may force foreign central banks into unwanted monetary tightening, weighing on growth.

Fund details

Feature	Information		
APIR code	BFL0019AU		
Investment manager	4D Infrastructure		
Portfolio manager	Sarah Shaw		
Reporting currency	A\$ Unhedged		
Recommended investment period	Five years		
Stock / cash limit	+7% / 10%		
No. of securities	39		
Application/redemption price (AUD) ³	1.4907/1.4847		
Distribution frequency	Quarterly		
Management fee ⁴	0.95% p.a. (including GST)		
Performance fee ⁵	10.25% p.a. (including GST)		
Buy/sell spread	+/- 0.20%		
Minimum investment (AUD)	25,000		

How to invest

The Fund is open to investors directly via the PDS (available on our <u>website</u>), mFund (code: 4DI01) or the following platforms. Visit <u>How to invest</u> to find out more.

Platforms	
AMP North	Powerwrap (IDPS)
BT Asgard (Panorama)	Wealthtrac
Colonial First Wrap	Praemium (Non Super, Super)
Hub24 (Super, IDPS)	Wealth O2
Macquarie Wrap (IDPS, Super)	
Mason Stevens	
Netwealth (Super Service, Wrap Service, IDPS)	

Get in touch

	4Dinfra.com
S	1800 895 388 (AU) or 0800 442 304 (NZ)
\square	client.experience@bennelongfunds.com

1 OECD G7 Inflation Index + 5.5%.

2 Inception date is 7 March 2016.

3 All unit prices carry a distribution entitlement.

4 Management fee is 0.95% p.a. (including GST net of reduced input tax credits) of the Net Asset Value of the Fund.

5 Performance fee is 10.25% (including GST net of reduced input tax credits) of any amount by which the investment return is greater than the return of the benchmark (OECD G7 inflation index + 5.5% per annum). All values are in Australian dollars.

This information is issued by Bennelong Funds Management Ltd (ABN 39 111 214 085, AFSL 296806) (BFML) in relation to the 4D Global Infrastructure Fund (Unhedged). The Fund is managed by 4D Infrastructure, a Bennelong boutique. This is general information only, and does not constitute financial, tax or legal advice or an offer or solicitation to subscribe for units in any fund of which BFML is the Trustee or Responsible Entity (Bennelong Fund). This information has been prepared without taking account of your objectives, financial situation or needs. Before acting on the information or deciding whether to acquire or hold a product, you should consider the appropriateness of the information based on your own objectives, financial situation or needs or consult a professional adviser. You should also consider the relevant Information Memorandum (IM) and or Product Disclosure Statement (PDS) which is available on the BFML website, bennelongfunds.com, or by phoning 1800 895 388 (AU) or 0800 442 304 (NZ). Information about the Target Market Determinations (TMDs) for the Bennelong Funds is available on the BFML website. BFML may receive management and or performance fees from the Bennelong Funds, details of which are also set out in the current IM and or PDS. BFML and the Bennelong Funds, their affiliates and associates accept no liability for any inaccurate, incomplete or omitted information of any kind or any losses caused by using this information. All investments carry risks. There can be no assurance that any Bennelong Fund will achieve its targeted rate of return and no guarantee against loss resulting from an investment in any Bennelong Fund. Past fund performance is not indicative of future performance. Information is current as at the date of this document. 4D Infrastructure Pty Ltd (ABN 26 604 979 259) is a Corporate Authorised Representative of BFML.